
Pin the Nose on the Clown

Materials required:

- Paper
- ScissorsSellotape
- Sticky Tac
- Crayons, coloured pencils/pens or paint.





Instructions:


Print out all four pages of the clown face and as many clown noses as you need (depending on how many people are playing the game). Cut out the clown and the noses along the outlines and colour-in. Join the four pieces of the clowns face together using sellotape. Have your guests write their initials on their clown nose. Attach some sticky tac to the back of each nose.




Blindfold the guests and let them try to Pin the Nose of the Clown!









Template for the Clown's Noses Print or trace as many as you need.

